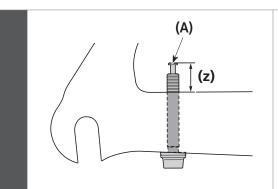
Installing the brake caliper

Check the length of brake caliper mounting bolt C (BR-RS805/RS505)

Rear (same for both 140 mm and 160 mm)



Insert the brake caliper mounting bolts C into the frame mount area, and make sure that the lengths of the protruding sections of the bolts are 13 mm.

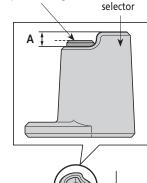
(z) 13 mm

(A) Brake caliper mounting bolt C

NOTE

• When using a bolt length selector, make sure the tip of the brake caliper mounting bolt C is within the range **A**.

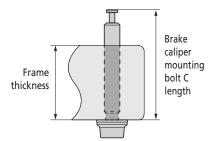
Brake caliper mounting bolt C Bolt length





- Do not use a washer when checking the length of brake caliper mounting bolt C.
- The length of the brake caliper mounting bolt C used varies depending on thickness of the frame.

Use brake caliper mounting bolt C that is suitable for the thickness of the frame.



| Frame thickness | Brake caliper mounting bolt C length | Y-part |
|--------------------|--|-----------|
| 10 mm | 23 mm | Y8N208000 |
| 15 mm | 28 mm | Y8N208050 |
| 20 mm | 33 mm | Y8N208010 |
| 25 mm | 38 mm | Y8N208020 |
| 30 mm | 43 mm | Y8N208030 |
| 35 mm | 48 mm | Y8N208040 |